RHODE ISLAND

Income Inequality Among Families In Rhode Island Has Increased Since the 1970s

Income Gaps, Late 1990s

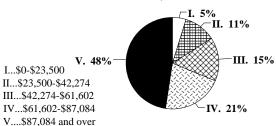
Rank

(1 is most unequal)

Richest fifth vs. poorest fifth 6

Richest fifth vs. middle fifth 8

Share of Income Held by Each Income Fifth, Late 1990s



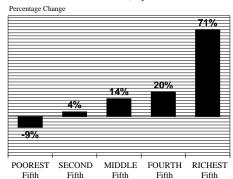
Inflation-Adjusted Change in Incomes Late 1970s to Late 1990s

	Dollar Change	% Change
Poorest Fifth	-\$1,340*	-9%
Middle Fifth	\$6,450*	14%
Richest Fifth	. \$66,450*	71%

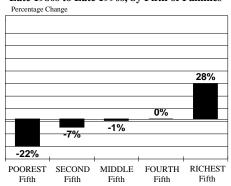
Inflation-Adjusted Change in Incomes Late 1980s to Late 1990s

	Dollar Change	% Change
Poorest Fifth	-\$3,780*	-22%
Middle Fifth	-\$750	-1%
Richest Fifth	. \$35,150*	28%

Income Change for Rhode Island Families Late 1970s to Late 1990s, by Fifth of Families



Income Change for Rhode Island Families Late 1980s to Late 1990s, by Fifth of Families



Source: Economic Policy Institute/Center on Budget and Policy Priorities

^{*} Change is statistically significant at the 95 percent level of confidence. No statistical significance test was conducted for percentage changes.