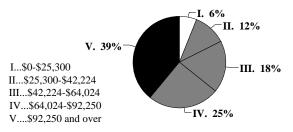
HAWAII

Income Inequality Among Families In Hawaii Has Increased Since the 1970s

Income Gaps, Late 1990s

	Rank (1 is most unequal)
Richest fifth vs. poorest fifth	20
Richest fifth vs. middle fifth	23

Share of Income Held by Each Income Fifth, Late 1990s



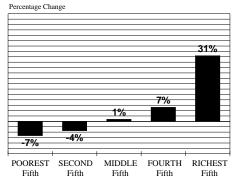
Inflation-Adjusted Change in Incomes Late 1970s to Late 1990s

	Dollar Change	% Change
Poorest Fifth	-\$1,070	-7%
Middle Fifth	\$480	1%
Richest Fifth	. \$34,730*	31%

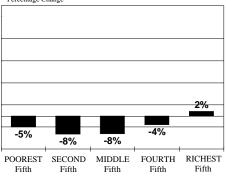
Inflation-Adjusted Change in Incomes Late 1980s to Late 1990s

	Dollar Change	% Change
Poorest Fifth	-\$780	-5%
Middle Fifth	-\$4,620*	-8%
Richest Fifth	. \$2,980	2%

Income Change for Hawaii Families Late 1970s to Late 1990s, by Fifth of Families



Income Change for Hawaii Families Late 1980s to Late 1990s, by Fifth of Families Percentage Change



* Change is statistically significant at the 95 percent level of confidence. No statistical significance test was conducted for percentage changes.

Source: Economic Policy Institute/Center on Budget and Policy Priorities