### **GEORGIA**

## Income Inequality Among Families In Georgia Has Increased Since the 1970s

### **Income Gaps, Late 1990s**

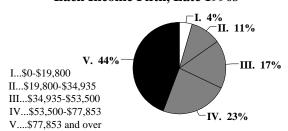
### Rank

(1 is most unequal)

Richest fifth vs. poorest fifth 12

Richest fifth vs. middle fifth 25

## Share of Income Held by Each Income Fifth, Late 1990s



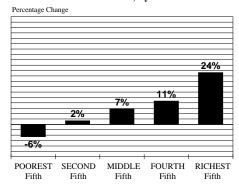
## Inflation-Adjusted Change in Incomes Late 1970s to Late 1990s

	Dollar Change	% Change
Poorest Fifth	-\$700*	-6%
Middle Fifth	\$2,930*	7%
Richest Fifth	. \$23,720*	24%

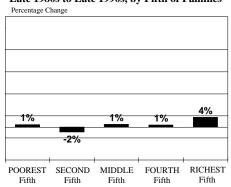
# Inflation-Adjusted Change in Incomes Late 1980s to Late 1990s

	Dollar Change	% Change
Poorest Fifth	\$120	1%
Middle Fifth	\$520	1%
Richest Fifth	\$5,160	4%

#### Income Change for Georgia Families Late 1970s to Late 1990s, by Fifth of Families



#### Income Change for Georgia Families Late 1980s to Late 1990s, by Fifth of Families



Source: Economic Policy Institute/Center on Budget and Policy Priorities

<sup>\*</sup> Change is statistically significant at the 95 percent level of confidence. No statistical significance test was conducted for percentage changes.