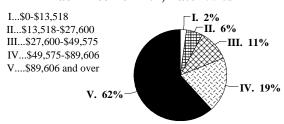
## DISTRICT OF COLUMBIA

# Income Inequality Among Families In the District of Columbia Has Increased Since the 1970s

## Share of Income Held by Each Income Fifth, Late 1990s



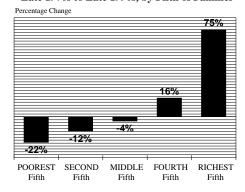
## Inflation-Adjusted Change in Incomes Late 1970s to Late 1990s

	Dollar Change	% Change
Poorest Fifth	-\$2,110*	-22%
Middle Fifth	-\$1,410*	-4%
Richest Fifth	. \$86,790*	75%

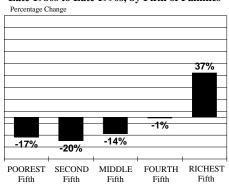
# Inflation-Adjusted Change in Incomes Late 1980s to Late 1990s

	Dollar Change	% Change
Poorest Fifth	-\$1,510*	-17%
Middle Fifth	-\$5,950*	-14%
Richest Fifth	. \$54,970*	37%

### Income Change in District of Columbia Families Late 1970s to Late 1990s, by Fifth of Families



#### Income Change in District of Columbia Families Late 1980s to Late 1990s, by Fifth of Families



Source: Economic Policy Institute/Center on Budget and Policy Priorities

<sup>\*</sup> Change is statistically significant at the 95 percent level of confidence. No statistical significance test was conducted for percentage changes.